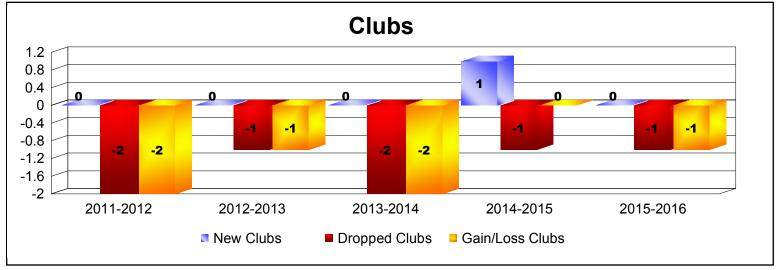
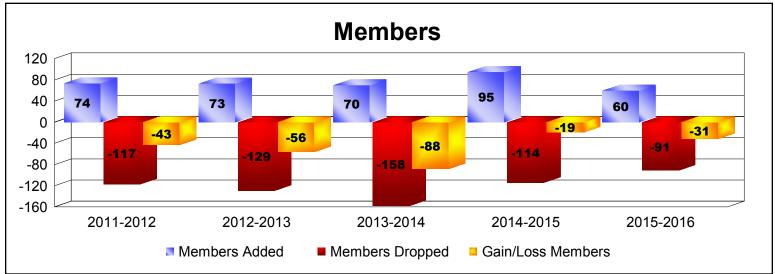
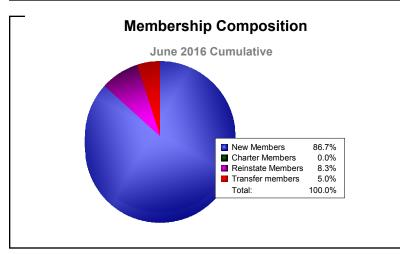
District 14 J

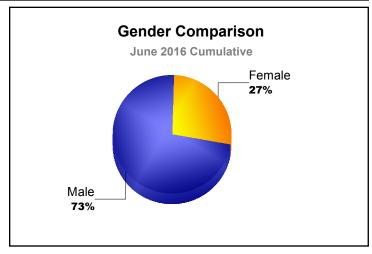
As of June 2016 Cumulative

Year	New Clubs	Dropped Clubs	Gain/ Loss Clubs	New Members	Charter Members	Reinstate Members	Transfer Members	Total Member Added	Total Members Dropped	Gain/ Loss Members
2011-2012	0	-2	-2	64	0	4	6	74	-117	-43
2012-2013	0	-1	-1	66	1	4	2	73	-129	-56
2013-2014	0	-2	-2	67	0	1	2	70	-158	-88
2014-2015	1	-1	0	58	30	1	6	95	-114	-19
2015-2016	0	-1	-1	52	0	5	3	60	-91	-31
Average	0	-1	-1	61	6	3	4	74	-122	-47









MBR0065 Page 1 of 1 9/15/2016 10:46:01AM